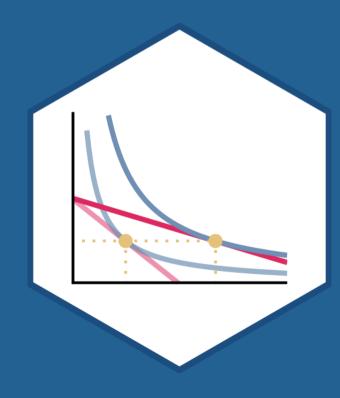
4.1 — Modeling Market Power

ECON 306 • Microeconomic Analysis • Spring 2021
Ryan Safner

Assistant Professor of Economics

- safner@hood.edu
- ryansafner/microS21
- microS21.classes.ryansafner.com



Outline



Market Power


<u>Marginal Revenue</u>


Price Elasticity & Price Mark Up


Profit Maximization Rules, Redux




Market Power










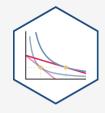








Competitive Markets, Recap




- For competitive markets, modeled firms as "price-takers": so many of them selling identical products
 - $\circ p^{\star}$ must be market price, but choose q^{\star} to maximize π
- Marginal cost pricing, which is allocatively efficient for society


$$\circ p = MC$$

- $\circ MSB = MSC$
- In long-run, free entry and exit caused prices to equal (average & marginal) costs and pushed economic profits to zero



Market Power






"People of the same trade seldom meet together, even for merriment and diversion, but the conversation ends in a conspiracy against the public, or in some contrivance to raise prices," (Book I, Chapter 2.2).

Smith, Adam, 1776, An Enguiry into the Nature and Causes of the Wealth of Nations

Adam Smith

1723-1790

Market Power vs. Competition



- All sellers would like to raise prices and extract more revenue from consumers
- Competition from other sellers (and potential entrants) drives prices to equal costs & economic profits to zero
 - \circ Firm in competitive market raising p > MC(q) would lose *all* of its customers!
- Market power: ability to raise p > MC(q) (and *not* lose *all* customers)


Modeling Firms with Market Power



- Firms with market power behave differently than firms in a competitive market
 - Today: understanding how to model that different behavior
- Start with simple assumption of a single seller: monopoly
- Next class:
 - causes of market power
 - consequences of market power



Modeling Firms with Market Power



- A firm with market power is a "price-searcher"
 - Firms with market power search for both (q^*, p^*) that maximizes π
- With a monopoly, we can safely ignore the effects that other sellers have on the firm's behavior
 - An easy starting point, for now



The Monopolist's Problem



- The *monopolist's* profit maximization problem:
- 1. **Choose:** < output and price: (q^*, p^*) >
- 2. In order to maximize: < profits: π >

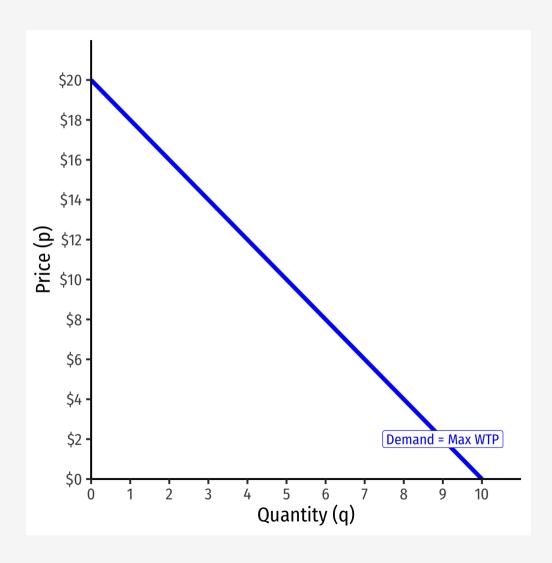




Marginal Revenues

Market Power and Revenues I

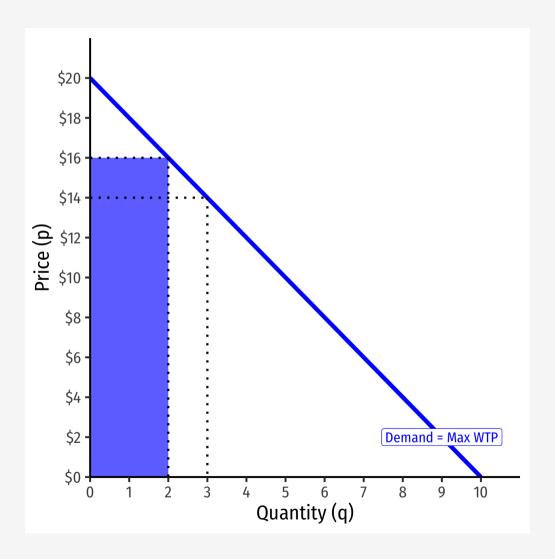




- Firms are constrained by relationship between quantity and price that consumers are willing to pay
- Market (inverse) demand describes
 maximum price consumers are willing to
 pay for a given quantity
- Implications:
 - Even a monopoly can't set a price "as high as it wants"
 - Even a monopoly can still earn losses!


Market Power and Revenues II

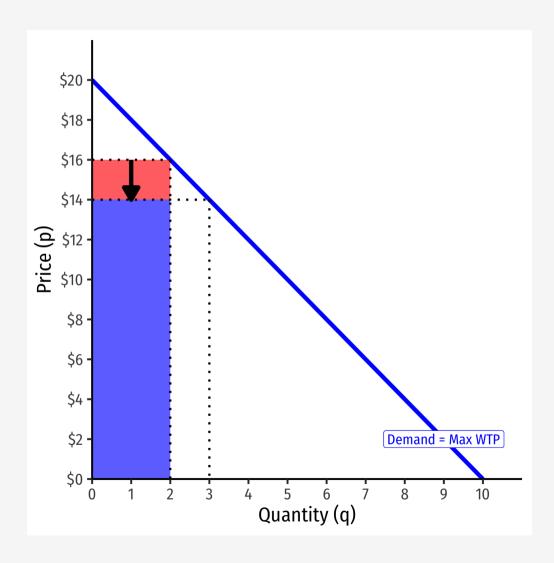




• As firm chooses to produce more q, must lower the price on all units to sell them

Market Power and Revenues II

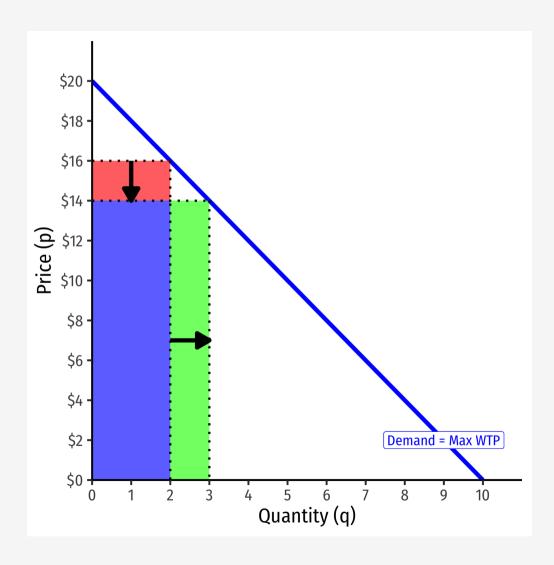




- As firm chooses to produce more q, must lower the price on all units to sell them
- Price effect: lost revenue from lowering price on all sales

Market Power and Revenues II





- As firm chooses to produce more q, must lower the price on all units to sell them
- Price effect: lost revenue from lowering price on all sales
- Output effect: gained revenue from increase in sales

Marginal Revenue I



• If a firm increases output, Δq , revenues would change by:

$$\Delta R(q) = p\Delta q + q\Delta p$$

- Output effect: increases number of units sold (Δq) times price p per unit
- Price effect: lowers price per unit (Δp) on all units sold (q)
- Divide both sides by Δq to get Marginal Revenue, MR(q):

$$\frac{\Delta R(q)}{\Delta q} = MR(q) = p + \frac{\Delta p}{\Delta q}q$$

• Compare: demand for a **competitive** firm is perfectly elastic: $\frac{\Delta p}{\Delta q} = 0$, so we saw MR(q) = p!

Marginal Revenue II



If we have a linear inverse demand function of the form

$$p = a + bq$$

- a is the choke price (intercept)
- b is the slope
- Marginal revenue again is defined as:

$$MR(q) = p + \frac{\Delta p}{\Delta q}q$$

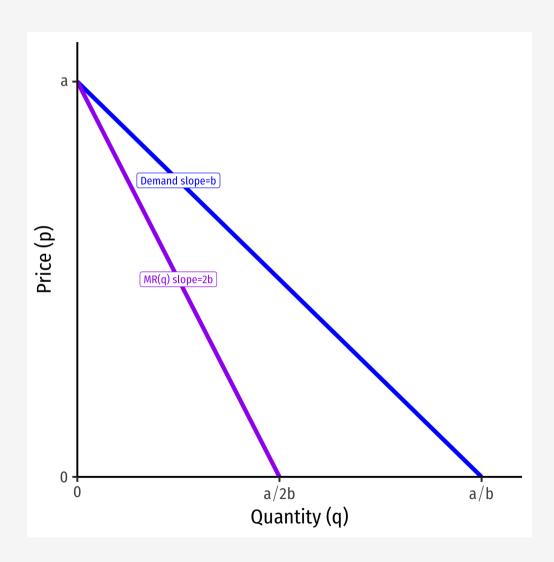
• Recognize that $\frac{\Delta p}{\Delta q} = \left(\frac{rise}{run}\right)$ is the slope, b,

$$MR(q) = p + (b)q$$

 $MR(q) = (a + bq) + bq$
 $MR(q) = a + 2bq$

Marginal Revenue III





$$p(q) = a + bq$$

$$MR(q) = a + 2bq$$

- Marginal revenue starts at same intercept as Demand (a) with twice the slope (2b)
- Don't forget the slopes (b) are always negative!


Marginal Revenue: Example



Example: Suppose the market demand is given by:

$$q = 12.5 - 0.25p$$

- 1. Find the function for a monopolist's marginal revenue curve.
- 2. Calculate the monopolist's marginal revenue if the firm produces 6 units, and 7 units.



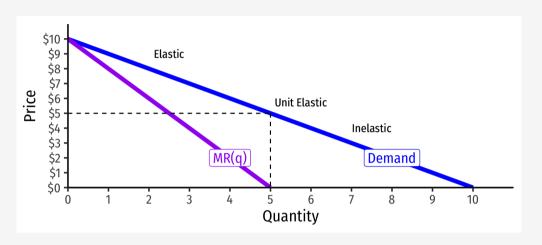
Price Elasticity & Price Mark Up

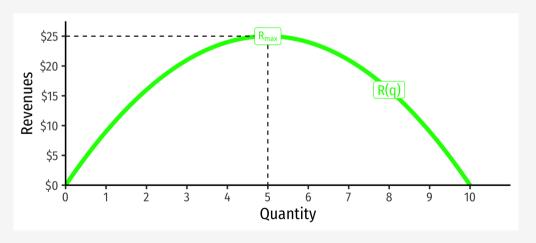
Revenues and Price Elasticity of Demand



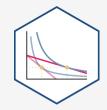
Demand Price Elasticity	MR(q)	R(q)
$ \epsilon > 1$ Elastic	Positive	Increasing
$ \epsilon =1$ Unit	0	Maximized
$ \epsilon < 1$ Inelastic	Negative	Decreasing

- Strong relationship between price elasticity of demand and revenues
- Monopolists only produce where demand is elastic, with positive MR(q)!
 - See appendix in <u>today's class page</u> for a proof





Market Power and Mark Up




- Perfect competition: p = MC(q) (allocatively efficient)
- Market power defined as firm(s)' ability to raise mark up p > MC(q)
 - Even a monopolist is constrained by market demand
- Size of markup depends on price elasticity of demand
 - ↓ price elasticity: ↑ markup

i.e. the *less* responsive to prices consumers are, the *higher* the price the firm can charge



The Lerner Index and Inverse Elasticity Rule I



• Lerner Index measures market power as % of firm's price that is markup above MC(q)

$$L = \frac{p - MC(q)}{p} = -\frac{1}{\epsilon}$$

- i.e. $L \times 100\%$ of firm's price is markup
- $L = 0 \implies$ perfect competition
 - 0% of price is markup, since P = MC(q)
- As $L \to 1 \implies$ more market power
 - 100% of price is markup



See <u>today's class notes</u> for the derivation.

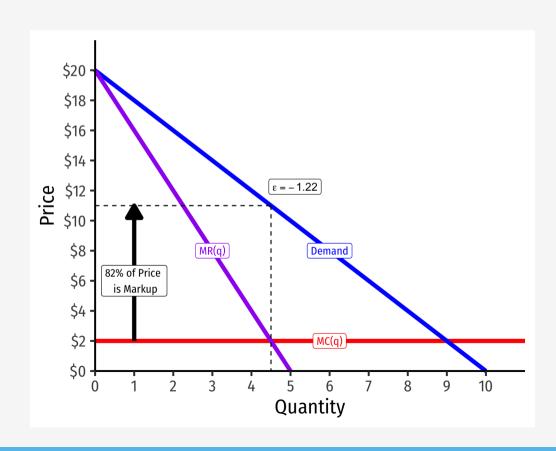
The Lerner Index and Inverse Elasticity Rule II

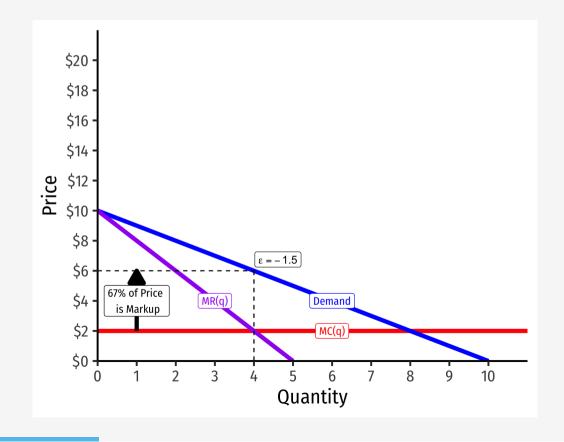



The more (less) elastic a good, the less (more) the optimal markup: $L=\frac{p-MC(q)}{p}=-\frac{1}{\epsilon}$

Demand *Less* Elastic at p^*

Demand *More* Elastic at p^*



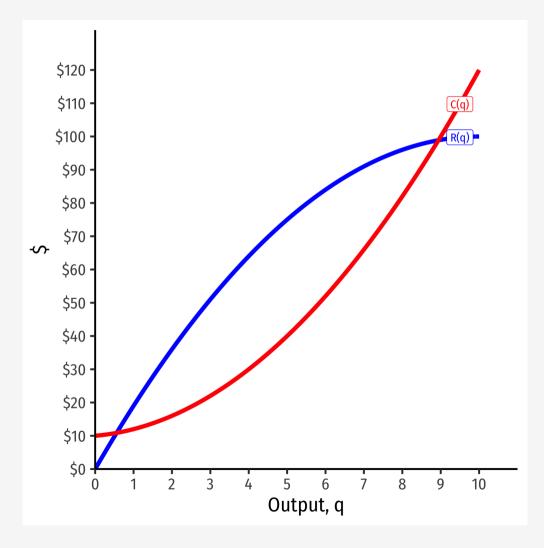





Profit Maximization Rules, Redux

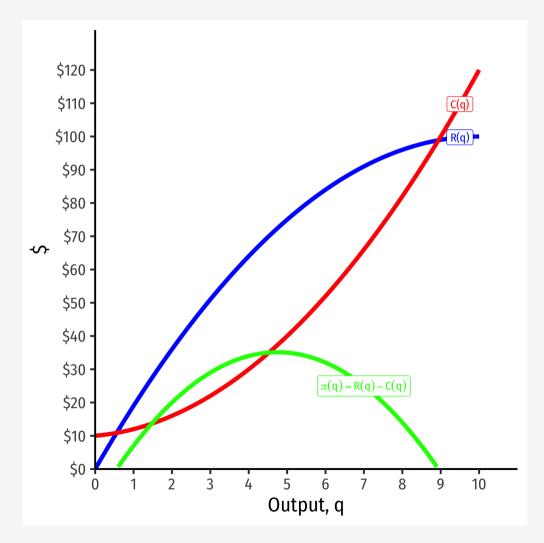



•
$$\pi(q) = R(q) - C(q)$$



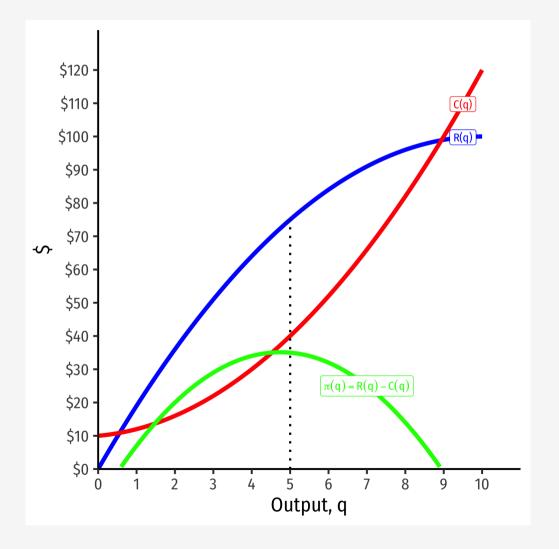



•
$$\pi(q) = R(q) - C(q)$$





- $\pi(q) = R(q) C(q)$
- Graph: find q^* to max $\pi \Longrightarrow q^*$ where max distance between R(q) and C(q)

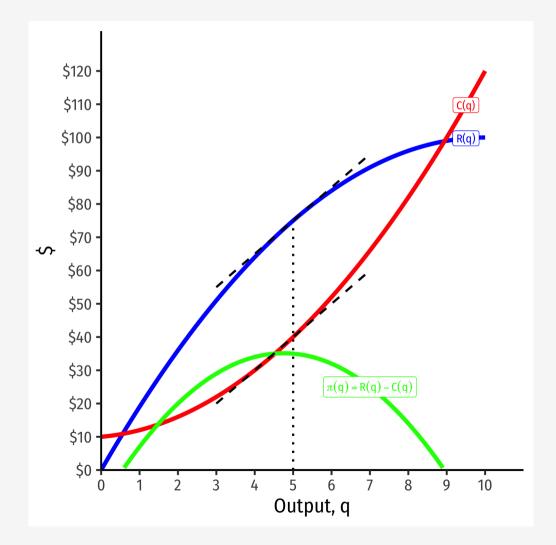





•
$$\pi(q) = R(q) - C(q)$$

- Graph: find q^* to max $\pi \Longrightarrow q^*$ where max distance between R(q) and C(q)
- Slopes must be equal:

$$MR(q) = MC(q)$$



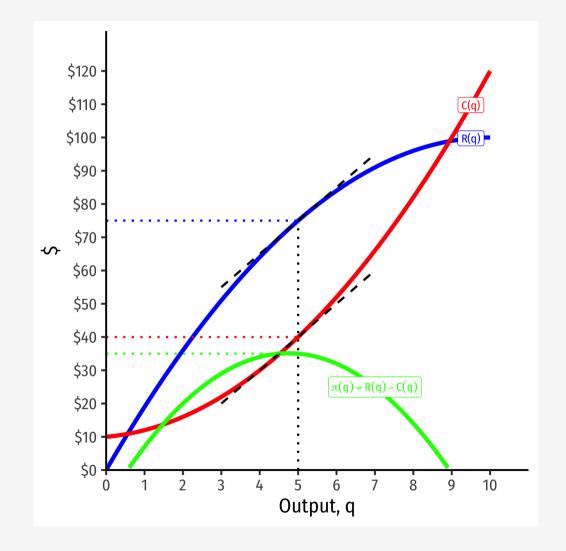


•
$$\pi(q) = R(q) - C(q)$$


- Graph: find q^* to max $\pi \implies q^*$ where max distance between R(q) and C(q)
- Slopes must be equal:

$$MR(q) = MC(q)$$

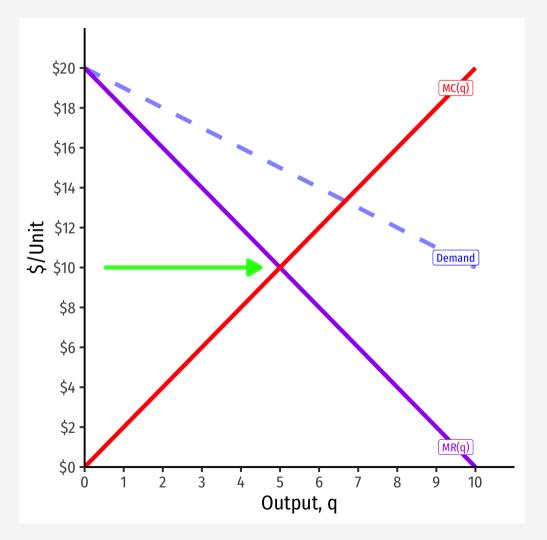
• At
$$q^* = 5$$
:
• $R(q) = 75$
• $C(q) = 40$
• $\pi(q) = 35$




Visualizing Marginal Profit As MR(q)-MC(q)



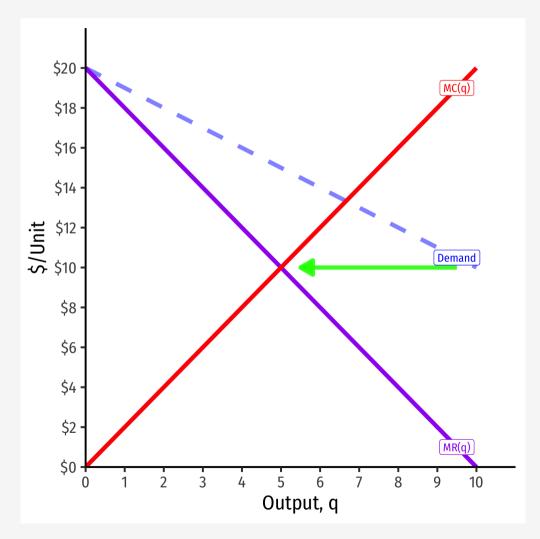
- At low output $q < q^*$, can increase π by producing more
- MR(q) > MC(q)




Visualizing Marginal Profit As MR(q)-MC(q)



- At high output $q>q^*$, can increase π by producing less
- MR(q) < MC(q)

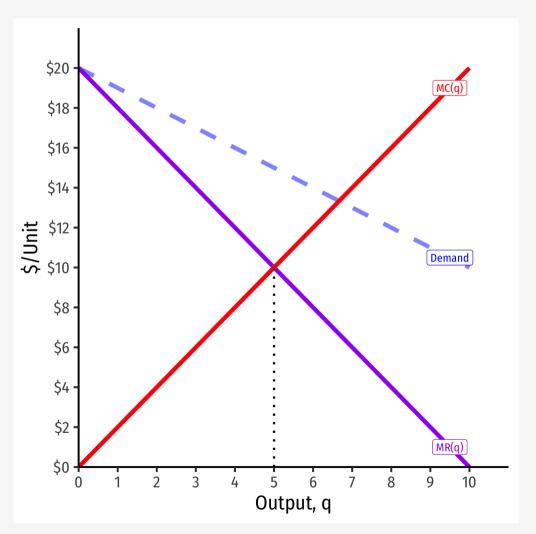


Visualizing Marginal Profit As MR(q)-MC(q)

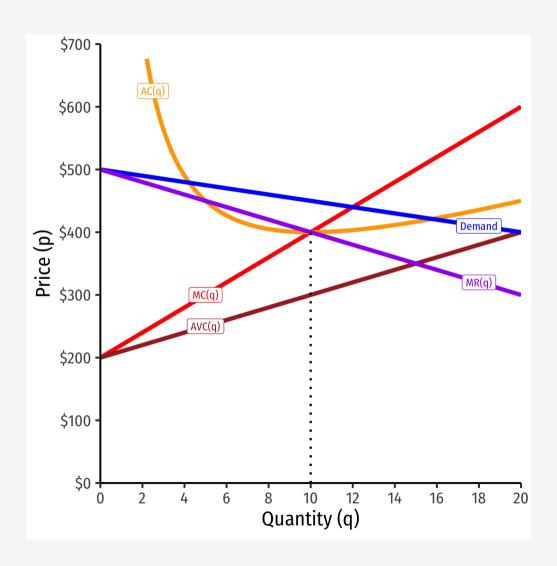


• π is *maximized* where


$$MR(q) = MC(q)$$

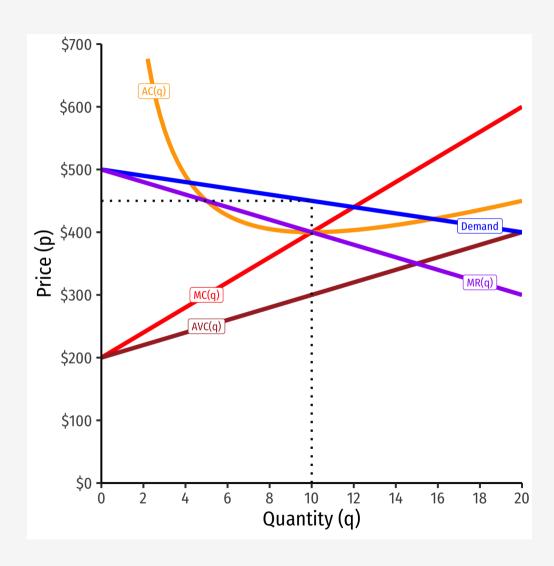







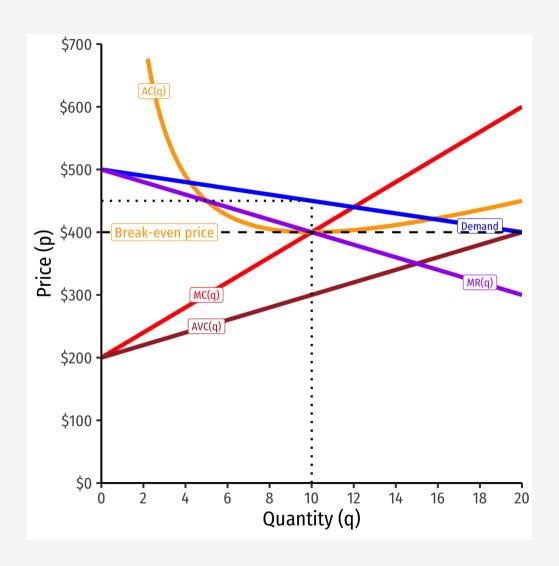
• Profit-maximizing quantity is always q^* where MR(q) = MC(q)






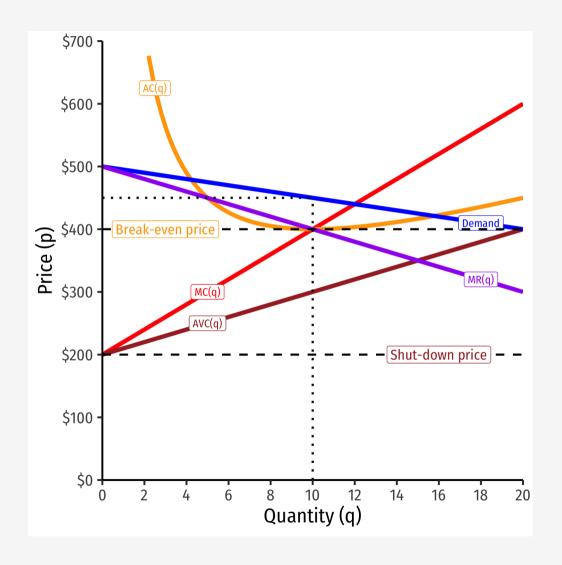
- Profit-maximizing quantity is always q^* where MR(q) = MC(q)
- But monopolist faces entire market demand
 - \circ Can charge as high p^* as consumers are WTP Market Demand





- Profit-maximizing quantity is always q^* where MR(q) = MC(q)
- But monopolist faces entire market demand
 - \circ Can charge as high p^* as consumers are WTP Market Demand
- Break even price $p = AC(q)_{min}$

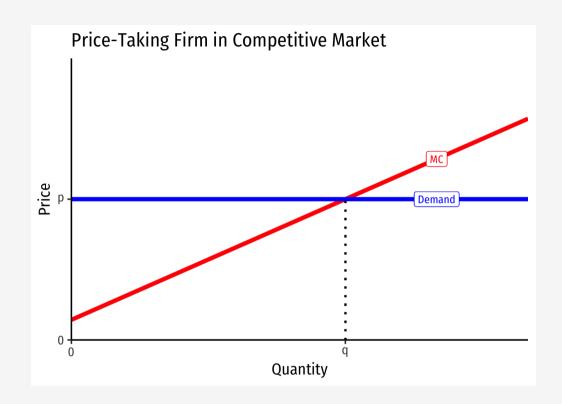


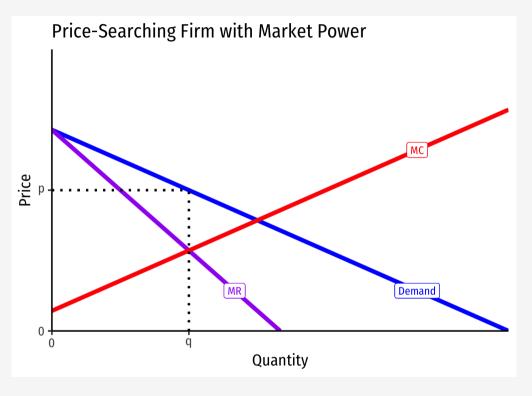


- Profit-maximizing quantity is always q^* where MR(q) = MC(q)
- But monopolist faces entire market demand
 - \circ Can charge as high p^* as consumers are WTP Market Demand
- Break even price $p = AC(q)_{min}$
- Shut-down price $p = AVC(q)_{min}$


Firms With Market Power Respond Differently

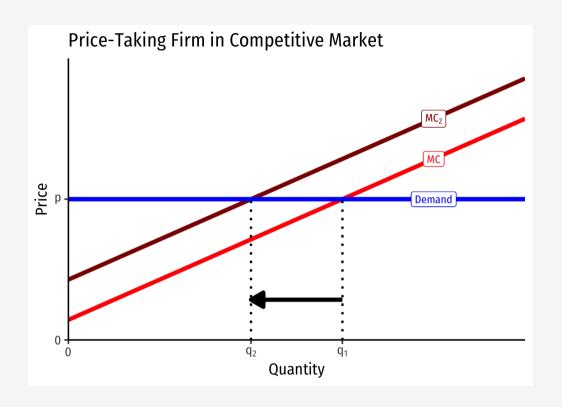


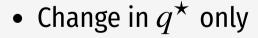


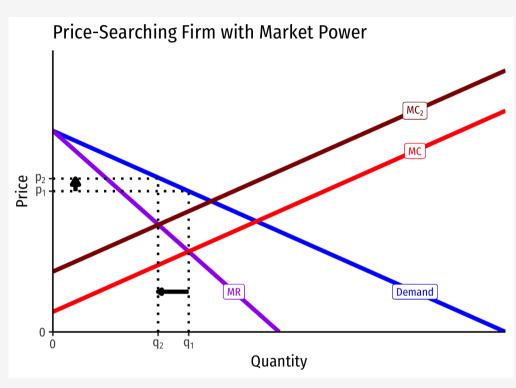


A Change in (A Firm's) Marginal Cost





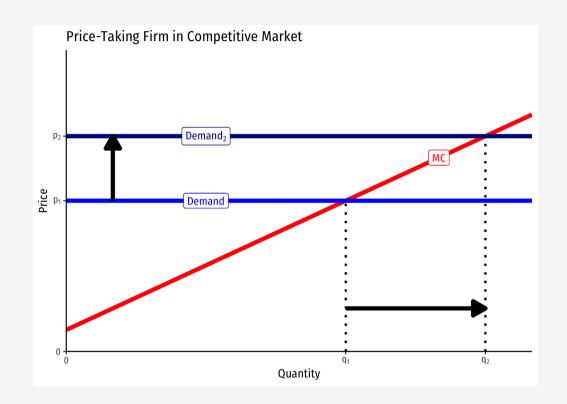


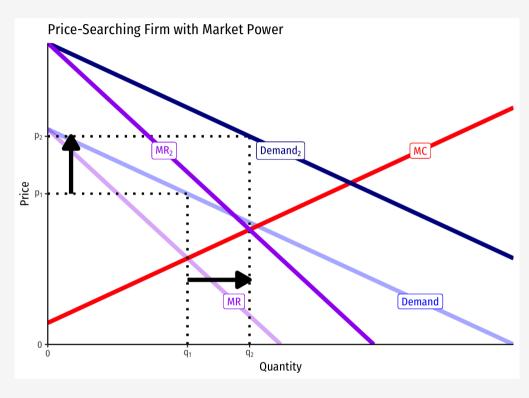


• Change in p^* and q^*

A Shift of Market Demand



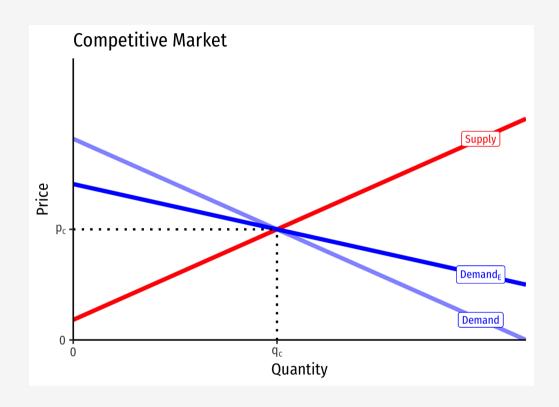




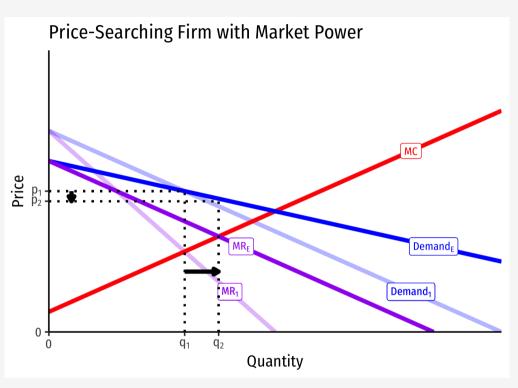
• Both firms change p^* and q^* , but smaller change in q^* for monopolist

A Change in Price Elasticity of Demand









• Monopolist will lower (raise) p^* and raise (lower) q^* as demand becomes more (less) elastic

Summing Up Monopolist's Supply Decisions



- 1. Produce the optimal amount of output q^* where MR(q) = MC(q)
- 2. Raise price to maximum consumers are WTP: $p^* = Demand(q^*)$
- 3. Calculate profit with average cost: $\pi = [p AC(q)]q$
- 4. Shut down in the *short run* if p < AVC(q)
 - Minimum of AVC curve where MC(q) = AVC(q)
- 5. Exit in the *long run* if p < AC(q)
 - Minimum of AC curve where MC(q) = AC(q)

The Profit Maximizing Quantity & Price: Example



Example: Consider the market for iPhones. Suppose Apple's costs are:

$$C(q) = 2.5q^2 + 25,000$$

 $MC(q) = 5q$

The demand for iPhones is given by (quantity is in millions of iPhones):

$$q = 300 - 0.2p$$

- 1. Find Apple's profit-maximizing quantity and price.
- 2. How much total profit does Apple earn?
- 3. How much of Apple's price is markup over (marginal) cost?
- 4. What is the price elasticity of demand at Apple's profit-maximizing output?